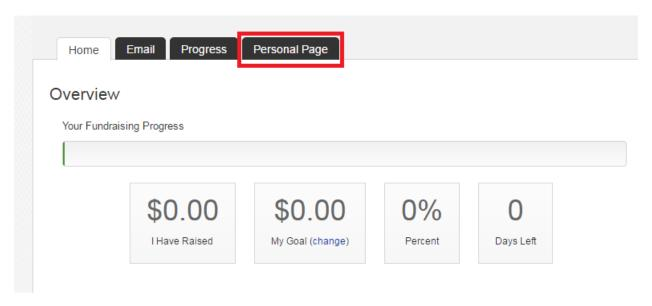


How To: Create a Unique URL

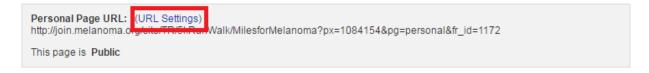
Thank you for participating in the Melanoma Research Foundation's Miles for Melanoma program! Here are some instructions to help you create a unique URL for your personal or team fundraising page(s).

- 1. Log into your Participant Center
- 2. Click on the "Personal Page" tab. (Note: if you're a team captain, you will also have the option to click the "Team Page" tab)



3. Below the "Edit Your Personal Fundraising Page" title you will see a Personal Page URL. Click "URL Settings"

Edit Your Personal Fundraising Page (View Personal Page)



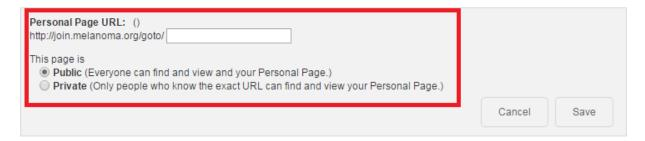
Continue on next page



4. You'll then be able to customize the end of the URL, which will shorten it and make it easier to remember. You'll also want to choose whether to make your page public or private. We recommend keeping it public to receive the most donations possible. Hit Save once you're done

How To: Create a Unique URL

Edit Your Personal Fundraising Page (View Personal Page)



If you have any additional questions or need help customizing your URL, please email milesformelanoma@melanoma.org or call our office at (202) 347-9675 for assistance. Miles for Melanoma is a national program, so please be sure to include the event name when you email or call.